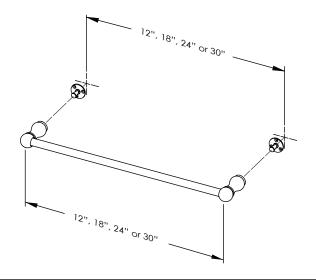




## Locate Center of Mounting Plates

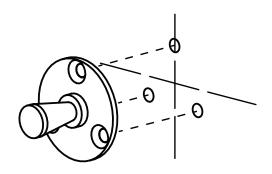
Make two marks on wall to locate center of mouting plates. Center to center spacing for mounting plates is the same as the length of the towerl bar.





## **Install Mounting Plates**

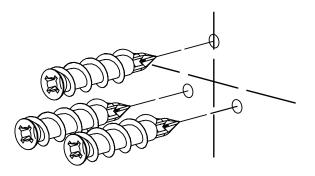
Mark three hole locations for each mouting plate.





## **Install Screw Anchors**

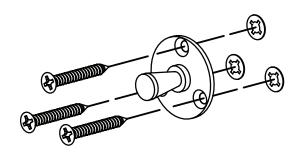
Use a screw driver to install three screw anchors into the wall for each mounting plate.





# Install Mounting Plates

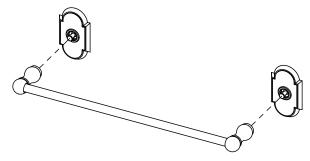
Secure mounting plates using screws provided.





#### Install Trim Plates and Towel Bar

Slip Trim Plates and Tower Bar posts over the mounting plate studs.



Trim Plates vary depending on style



# Tighten Set Screw

Tighten set screw at base of post with Allen Wrench Provided.

